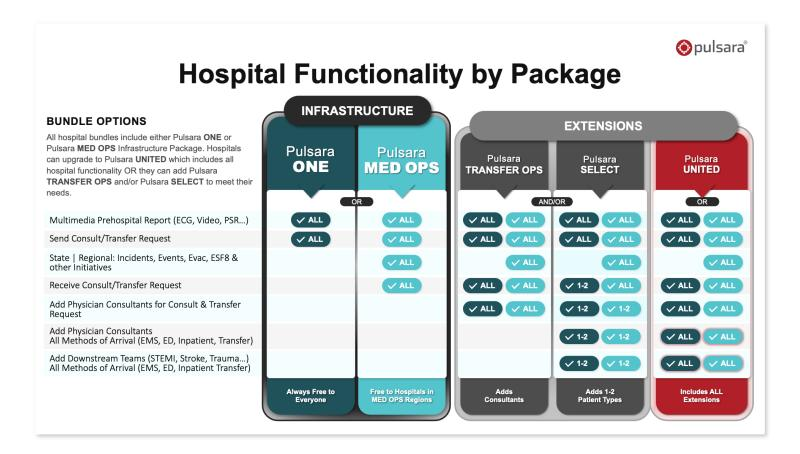


Welcome to the Mississippi State Resource page! This presentation will guide you through the website, your go-to resource for learning about Pulsara, signing up, and implementing Pulsara MED OPS.



Many regions across the state have successfully implemented Pulsara as part of a STEMI and Stroke initiative. If you haven't expanded use beyond these patient types, we encourage you to check out our enhanced workflows that simplify patient movement for all encounters.

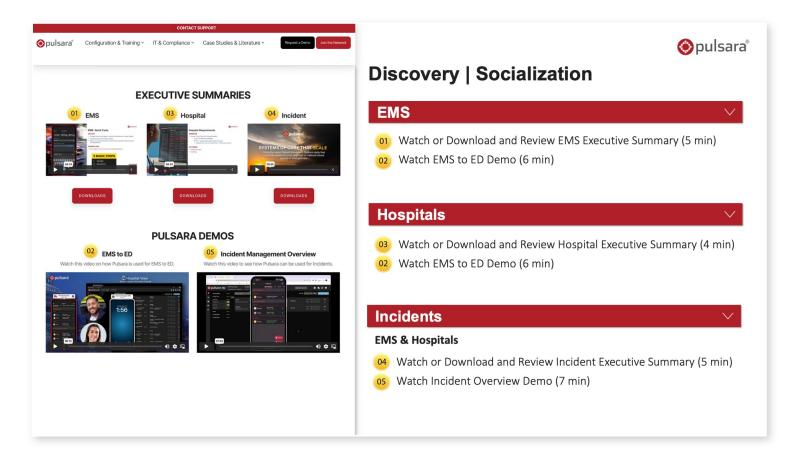
Pulsara ONE is our foundational infrastructure package designed to modernize EMS-to-ED prehospital notifications. It replaces traditional notification methods for all patient types while enabling ECG attachments and live video.

This essential functionality is offered nationwide at no cost to participating First Responder Organizations, EMS Agencies, and Hospitals—no hidden fees, no catch. It's simply our investment in building a multi-sided, HIPAA-compliant network, which serves as the foundation for our shared success.

The entire state of Mississippi has been upgraded to Pulsara MED OPS. In addition to the core Pulsara ONE features, this upgrade unlocks Incident Management capabilities for handling Mass Casualty Incidents, Mass Evacuations, and Mass Gatherings, as well as broader regional and statewide initiatives like load balancing, behavioral health coordination, and complex multi-agency operations.

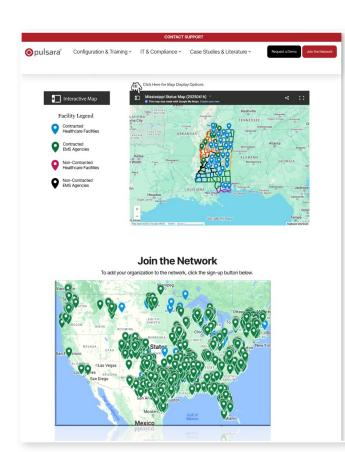
Additionally, EMS has upgraded functionality, and hospitals now have access to enhanced interfacility functionality, enabling seamless consults and transfer requests between facilities. While Pulsara offers additional optional paid packages, this resource focuses on our infrastructure packages. If you're interested in learning more, feel free to request a demo or ask a Pulsara Team Member any questions.

It's important to note that our team members do not work on commission or have sales quotas—our priority is building a strong, connected network that supports your needs.



We offer separate tracks for EMS and Hospitals, allowing you to quickly grasp the problem, solution, value, and next steps for implementing Pulsara in just 10 minutes—all while seeing the platform in action. If Incident functionality is relevant to your role, an additional 13-minute session provides deeper insight.

While MED OPS regions offer a wide range of capabilities, new organizations typically start by focusing on core functionality, including EMS-to-ED communication and Incident Management





Who is on the Network?

Interactive Map

See Who has Signed Up

- Does not represent Implementation or Live Status
- It does not represent organizations that have verbally committed and are working through the sign-up process

Regional Projects

- Located at the bottom of the page and accessible via top navigation
- Displays implementation status of active projects
- Showcases regional projects and workflows
- Highlights other initiatives (Pulsara MED OPS regions)

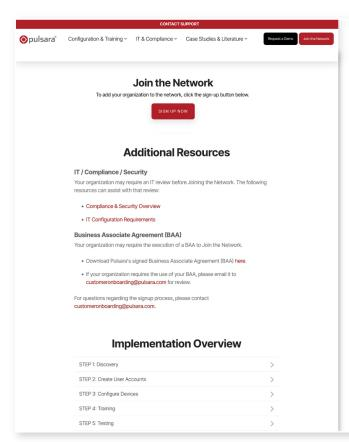
It CAN be Done!

- Proven success thousands of organizations already connected
- Functionality seamlessly extends across state lines

Finding out who is on the network is simple using the interactive map.

If your region is actively implementing Pulsara, visit the Regional Project section to track each organization's progress. This section also provides details on region-specific workflows and projects.

While many of you think about Pulsara as a STEMI and Stroke solution, we're just getting started with Pulsara MED OPS in Mississippi. The bottom image showcases adoption across surrounding states, demonstrating what's possible.



Sign Up | Procurement

pulsara

Who to Engage

- EMS: Leadership
- Hospital: ED and Executive Sponsor
- Use this Resource Page to assist with socialization

Sign Up Now

- Sign up to join the queue with no commitment to a timeline or completing onboarding.
- Pulsara will collaborate with you and your region to coordinate training and implementation timelines

Additional Resources

- Assets to help you navigate your internal IT / Compliance / Security process
- Business Associate Agreement (BAA)

Implementation Overview

Engaging Emergency Department leadership is key to a successful rollout. We also recommend securing an executive sponsor, as they will want to understand the regional impact and scope of the project. They can also help navigate your organization's IT adoption process.

The most important step? Sign up as soon as possible. This ensures you're in the queue, allowing us to coordinate your region effectively for a smooth implementation and avoid any false starts.

You'll also find resources to guide you through internal IT and Legal Procurement processes, along with a clear roadmap of what to expect during implementation.





to the information you need.

Pulsara Academy / Training

Content

- Socialization
- Pulsara Basics (conceptual)
- How To
- Demos
- Just-In-Time Training Assets

Consume as Needed

- Videos
- Printable / PDF
- PowerPoint

Options

- Download & Customize
- Link to your LMS

To support both initial and ongoing training, we provide a variety of resources, including short videos, slide presentations, and printable Just-In-Time training materials, ensuring easy access